

9696 Bonita Beach Road SE, Suite 210 Bonita Springs, FL 34135 Ph: (239) 444-1440

Alysia Testa Livingston Lakes Condominium Association, Inc. 15090 Palmer Lake Circle Naples, FL 34109

DAY OF WEEK DATE	Monday April 28, 2025	PROJECT	25RN-0060	
PROJECT	Livingston Lakes - Painting			
LOCATION	15090 Palmer Lake Circle, Naples, FL 34109			
CONTRACTOR	A.M. Prestige Painting, Inc.	OWNER	Livingston Lakes Condominium Association, Inc.	
WEATHER	Sunny	Temp 72°	Time 9:00 am	
PRESENT AT SITE	A.M. Prestige Crew (AMP)			
	Anthony DiNardo – Karins Engineering (KE)			

PERMIT: Field Report #10 Page 1 of 8

The purpose of this site visit was to observe the work in progress. The following was noted:

Building 15213

- Proceed as noted by the Contractor on the slab edges of stack 2.





Stack 2

ENCLOSED: Photos taken during site visit.

FIELD REPORT #10

SIGNED:	x/x/2025
---------	----------

David G Karins, PE

- Proceed as noted by the Contractor on the slab edges of stacks and 2.





Stack 2

Building 15205

- Proceed as noted by the Contractor on the slab edges of stacks 1 and 2.



Stack 1






- Proceed as noted by the Contractor on the slab edges of stacks 1 and 2.
- Stucco removal is not required on the west side exterior wall of stack 2. Contractor to proceed with typical crack repair.





Stack 1





Stack 2



- Proceed as modified by the Engineer on the slab edges of stack 1.
- Proceed as noted by the Contractor on the slab edges of stack 2.
- Stucco removal is not required on the east side exterior wall of stack 1. Contractor to proceed with typical crack repair.





Stack 1

Building 15193


- Proceed as modified by the Engineer on the slab edges of stacks 1 and 2.
- Stucco removal is not required on the north side exterior wall of stack 2. Contractor to proceed with typical crack repair.








- Proceed as noted by the Contractor on the slab edges of stacks 1 and 2.
- Stucco removal is not required on the south side exterior wall of stack 1. Contractor to proceed with typical crack repair.
- Stucco removal is not required on the north side exterior wall of stack 2. Contractor to proceed with typical crack repair.





Stack 1







- Proceed as noted by the Contractor on the slab edges of stack 1.
- Proceed as modified by the Engineer on the slab edges of stack 2.
- Stucco removal is not required on the south side exterior wall of stack 1. Contractor to proceed with typical crack repair.





Stack 1

Building 15181

- Proceed as modified by the Engineer on the slab edges of stack 2.





- Proceed as noted by the Contractor on the slab edges of stack 1.
- Proceed as modified by the Engineer on the slab edges of stack 2.





Stack 1

Stack 2

Building 15173

- Contractor to proceed with stucco removal as noted by the Engineer above the front door of the building.
- Proceed with stucco removal as modified by the Engineer on the slab edges of stack 1.







Stack 1

Front Door



- Contractor to proceed with stucco removal as noted by the Engineer above the front door of the building.
- Proceed as noted by the Contractor on the slab edges of stacks 1 and 2.







Stack 1

Front Door

Stack 2

Building 15165

- Proceed as modified by the Engineer on stack 1.





